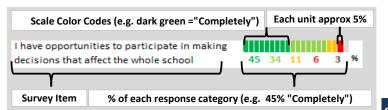
ASPIRA - BUSINESS & FINANCE HS

MY VOICE, MY SCHOOL Parent/Guardian Survey 2018 Report

HOW TO READ THIS REPORT



RESPONSE RATE

My School's Response Rate

- 47%
- Results not reported for schools with a response rate less than 30%
- Response rate estimated by dividing the school's April 2016 enrollment by total number of children parents report having at the school.

SCHOOL RECOMMENDATION

How likely are parents to recommend this school, on a scale of 1 to 10?

My School's Average Score

8.7

SCHOOL COMMUNITY

My School's Score	52	NEUTRAL
-------------------	----	---------

How much do you agree with the following statements about your child's $\$ school?



The office staff greets visitors warmly

The support staff (custodians, clerks, cafeteria staff, security) seem to care about the students

The school invites me to meetings and special school events

I know what the important issues are in the school

I have opportunities to participate in making

decisions that affect the whole school community



%

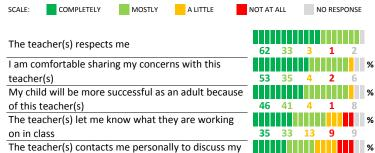
36 39 **7 12**

PARENT-TEACHER PARTNERSHIP

My School's Score	45	NEUTRAL
-------------------	----	---------

How much do you agree with the following statements about your child's





The teacher(s) contacts me personally to discuss my child (strengths, weaknesses, etc.)

The teacher(s) provides suggestions for how to

The teacher(s) provides suggestions for how to support my child in school

Network - Charter

MEASURE SCORES

• Scores are calculated by aggregating the response items in that measure, giving more weight to those reponse items that are harder to agree with.

• Because schools are compared to other schools in the district, performance may be labeled "weak" despite having a majority of positive responses to individual items.

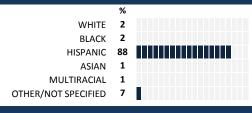
SCORE SCALE

80-100 VERY STRONG

40-59 NEUTRAL 20-39 WEAK

0-19 VERY WEAK

SURVEYED PARENT RACE



SCHOOL SAFETY

How much do you agree with the following statements about your child's school?

SCALE: COMPLETELY MOSTLY A LITTLE	NOT AT ALL	NO RESPONSE
My child is safe going to and from school	50 40	4 1 5 %
My child is safe at school	58 32	3 1 6 %
My child feels like they are part of a community at		
this school	49 35	6 2 8 %
My child's social and emotional needs are met at		
this school	46 39	7 1 7 %
Bullying is NOT a problem at this school		
banying is 1101 a problem at this school	37 29	10 13 11 %

QUALITY OF FACILITIES

My School's Score	78	STRONG
-------------------	----	--------

 $How would you \ rate \ the \ quality \ of \ the \ following \ facilities \ at \ your \ school?$

CALE:	EXCELLENT	SATISFACTORY	POOR	DO	N'T KN	OW/DN	A	NO RE	SPONS	iΕ
Your	child's classro	oom			56	28	1	12	4	%
Acce	ss to technolo	pgy			61	24	2	8	4	%
Gym					60	25	3	6	5	%
Food	services/nut	ritious meals			45	36	6	9	4	%
Over	all cleanliness	of the school					Щ	Ų		

ADDITIONAL ITEMS

How much do you agree with the following statements?

now much do you agree with the jonowing statements.				
SCALE: COMPLETELY MOSTLY A LITTLE	NOT AT ALL NO RESPONSE			
The school's policies and programs reflect the				
diversity of the families in the community	37 47 6 2 9 %			
Students and parents are treated fairly regardless				
of social or cultural background	55 37 1 2 5 %			
There are many different ways I can be involved				
with the school	40 42 9 3 7 %			



School ID - 400172